
# Thank you for reading my blog and downloading this FREEBIE.



Document-Based Sentence Starters



# STEP 1:

# Understanding the Writing Prompt

## Underline Signal Words

Based on the sources and your knowledge of social studies, analyze how European explorers contributed to the trade that developed between the Americas and Europe. Write an extended response and include information from the sources and your knowledge of social studies. Observe the conventions of standard English in your writing.

### Divide the Writing Prompt

- Based on the sources and your knowledge of social studies,
- analyze how European explorers
- contributed to the trade
- that developed between the Americas and Europe.
- Write an extended response and
- include information from the sources and your knowledge of social studies.
- Observe the conventions of standard English in your writing.

#### Rewrite in Your Own Words

- Use sources and knowledge
- What are three ways the European exploration helped develop trade between America and Europe.

#### **Writing Prompt Verbs**

Signal Word	Task	
analyze	break the topic down into its parts; show causes and effects	
compare	show how two or more things are alike	
contrast	show how two or more things are different	
defend	support an argument or position with facts, reasons, examples	
define	state the meaning of a term; describe the basic nature of something	
describe	tell what something is like; illustrate something in words	
develop	op create something (such as a plan); expand or enlarge something	
discuss	scuss examine or make observations about a subject; present a subject in detail	
evaluate	aluate judge the significance, condition, or value of a subject, event, or object	
examine	observe carefully; study or analyze in detail	
explain	make an event, problem, or relationship clear and understandable	
explore	plore conduct a careful examination of a subject; investigate all possibilities	
identify		
interpret	rpret explain the meaning or significance of a subject; offer an explanation	
justify	show that a position is right or reasonable with facts, reasoning, examples	
outline	e provide a general description covering the main points of a subject	
pros and cons	arguments in favor of (pros) and opposed to (cons) a position or action	
show	demonstrate or explain by reasoning or step-by-step procedures	
state	show, explain, or express in words	
summarize	arize give a condensed description of an issue, event, or sequence of events	
support	provide evidence for; show to be true with facts, reasons, examples	
take a stand	state a position or an opinion you are prepared to support and uphold	
tell	give a detailed account of an event, sequence of events, or situation	
trace	describe a train of events; follow the development or progress of a subject	

# STEP 2:

# Use Sources to Gather Information


#### Cite Evidence from Sources

11 Types of Source

#### **Sentence Starters**

- Journal
- Diary
- Speech
- Letter
- Map
- Chart
- Graph
- Photograph
- Painting
- Historical Document
- Political Cartoon

Important
Information for each source



#### Included in Complete Resource

# STEP 3:

Beyond the Source (Use your knowledge of social studies.)

#### How to Extend in S.S.

Use your knowledge of social studies to provide outside information that is not included in the sources. ONLY include historical facts that relate to the topic. Do not include your personal opinion or inference.

5 W's Extend Evidence	Questions to Ask Yourself	
WHO?	Who else was involved?	
WHAT?	What additional facts do you know?	
WHAT?	What was the result or outcome?	
WHEN?	When did this event take place?	
WHERE?	Where did this event take place?	
WHY?	Why did this event take place?	

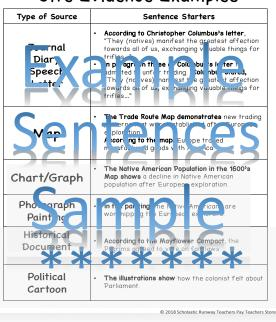
11 Types of Source

Example Sentence


5 Different ways to extend

Many Sentence Starters

Cite Evidence Examples



Extend Evidence



#### Included in Complete Resource

# STEP 4:

# Constructed and Extended Responses

#### Use RACES Strategy for Body Paragraphs

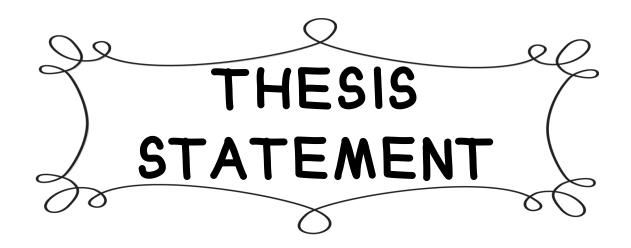
#### Brainstorm

#### RACES PARAGRAPH

	Di dilibito illi	
R	NEW DISCOVERIES AND CONQUERING LAND	One way European exploration contributed to trade between America and Europe was it brought
С	<ul> <li>1&amp;2</li> <li>Columbus reports about the New World</li> <li>Cortez states, "we shall take</li> </ul>	new discoveries and new land. <u>In</u> <u>Columbus's letter</u> , he report back to Spain requesting funding for another voyage in hopes to establish trade. <u>Cortez states in his speech</u> , "we
E	<ul> <li>Europeans took over land</li> <li>Traded goods from America to Europe</li> </ul>	shall take vast and wealthy land." These sources prove that the Spanish took over Native American's land because they wanted to gain glory and riches from traded goods.
С	<ul> <li>3&amp;4</li> <li>Sir Francis Drake was the first English explorer</li> <li>Trade Routes- from the conquered land to Europe, Asia, Africa</li> </ul>	The painting of Sir Francis Drake shows a globe, armor, and a sword. These illustrations enhance the fact that he was the first English explorer to circumnavigate the world in which he raided Spanish ships and created conflict between the English and Spanish. The map traces trade routes that developed after
Ε	<ul> <li>England and Spain were in competition</li> <li>New waterway trade routes</li> </ul>	Europeans discovered more land.  This is evidence that the goods from the new land brought wealth and power. To sum it up, European explorers used force to take goods
S	Take goods and get	and gain glory.

# STEP 5:

# Thesis Statement



TYPES	EXAMPLE QUESTION	EXAMPLE BRAINSTORM	EXAMPLE THESIS STATEMENT
Reasons, factors, ways	How did exploration contribute to trade?	Exploration contributed to Discovering land  Trading new resources  trade by  establishing trade routes	Exploration contributed to trade by discovering land, trading new resources, and establishing trade routes.
Compare & Contrast	Compare and contrast the articles.	The two articles share Information about the 13 colonies but each article focuses on different colonial jobs	The two articles share information about the 13 colonies, but each article focuses on different colonial jobs.
Theme	What is the theme?	The theme is hard work pays off.	The theme is hard work pays off.

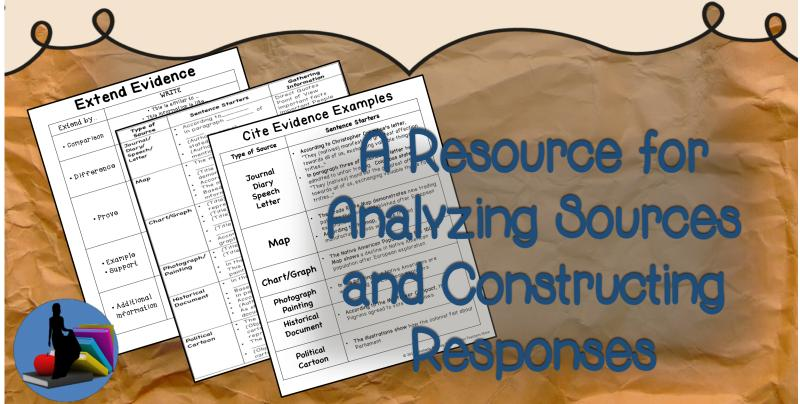
CHICKEN FOOT

Restate question

topic for body 1
topic for body 2

topic for body 3

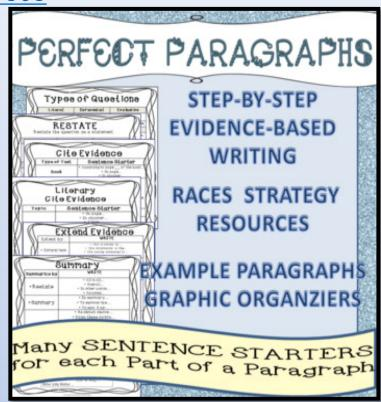




# Complete Resource only \$4.00 Click link below:

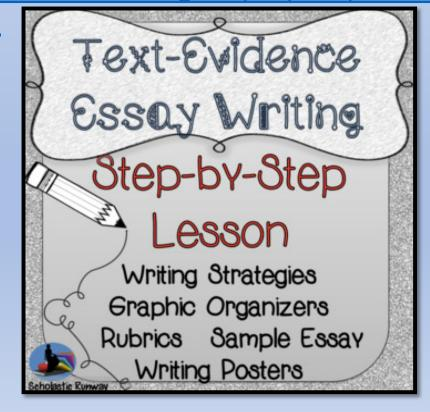
#### Improve Writing

https://www.teacherspayteachers.com/Product/RACES-Paragraphs-Text-Evidence-Based-Writing-using-Sentence-Starters-2917383



 https://www.teacherspayteachers.com/Product/Text-Based-Evidence-Writing-Step-by-Step-Essay-Lesson-


3116325





### Bundle Deal! Why not?

https://www.teacherspayteachers.com/Product/Text-Based-Evidence-Writing-Bundle-3116506



# Make teaching easy and learning fun!

www.scholasticrunway.com

Give your teaching style the makeover it deserves!



Scholastic Runway

#### Terms of Use

Thank you for your purchase. This product is the property of the publisher, Scholastic Runway, and is licensed to you for classroom/personal use as a single user. The publisher retains the copyright and reserves all rights to the product.

#### YOU MAY:

- -Use items (free and purchased) for your own students or your own personal use.
- -Distribute free items only to other teachers PROVIDED there is a link to

https://www.teacherspayteachers.com/Store/Scholastic-Runway

#### YOU MAY NOT:

- -Post this document for sale/free on the internet in any form (even on a personal or classroom website). This is strictly forbidden and is a violation of the Digital Millennium Copyright Act (DCMA).
- -Obtain this product through the channel listed above.

Thank you for abiding by universally accepted codes of professional ethics.

www.scholasticrunway.com

### Font by Lovin' Lit

#### http://imlovinlit.com/

